### CHO Area 7 | 2017

# Intellectual Disability Database Bulletin 2017



CHO Area 7: Kildare/West Wicklow, Dublin West, Dublin South City, Dublin South West

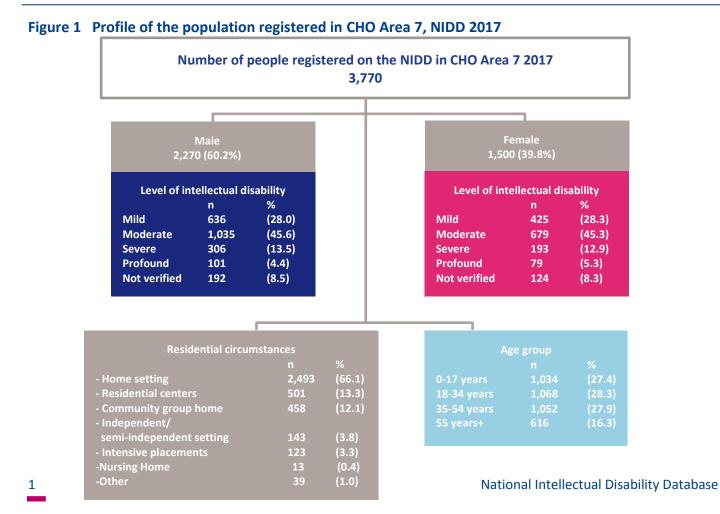
Research. Evidence. Action.

#### **Demographic profile**

There were 3,770 people registered on the National Intellectual Disability Database (NIDD) in CHO Area 7 in December 2017. Just over one quarter (1,034, 27.4%) of the persons in CHO Area 7 were aged less than 18 years, 1,068 (28.3%) were aged between 18 and 34 years, 1,052 (27.9%) were aged between 35 and 54 years, and 616 (16.3%) were aged 55 years and over (Figure 1). The implications of Ireland's ageing population profile of people with intellectual disabilities are discussed in the annual report of the National Intellectual Disability Database Committee 2017.

The majority of those registered, 2,393 people (63.5%), were in the moderate, severe, or profound range of intellectual disability. A further 1,061 individuals (28.1%) were classified as having a mild intellectual disability, and 316 individuals (8.4%) had not had their level of intellectual disability established.

In addition to the 3,770 registrations described above, the NIDD also contains records relating to 137 individuals of average ability and 111 individuals with a borderline intellectual disability; however these individuals were not included in this analysis.



### Living arrangements in 2017

- 2,493 people (66.1%) lived at home with parents, relatives or foster parents.
- 501 people (13.3%) lived in residential centres.
- 458 people (12.1%) lived in community group homes.
- 143 people (3.8%) lived independently or semi-independently.
- 123 people (3.3%) lived in intensive placements.
- 19 people (0.5%) lived in other residential services
- 13 people (0.3%) lived in nursing homes.
- 11 people (0.3%) lived in a psychiatric hospital or mental health community residence.
- There was insufficient information provided about the residential circumstances of 9 individuals.

## Service Provision in 2017

Table 1 summarises service provision within CHO Area 7 and displays the equivalent national figures. In 2017 within CHO Area 7 there were:

- 3,691 people with intellectual disability receiving services, which represents 97.9% of the total population registered within CHO Area 7.
- 65 people (1.7%) who did not receive a service in 2017 and were on a waiting list.
- 14 people (0.4%) who were without services in 2017 and had no identified requirements for services in the period 2018-2022.

Table 1   Summary of service provision in CHO Area 7, NIDD 2017					
CHO Area 7		National			
n	%	n	%		
2,566	68.1	20,404	71.9		
1,120	29.7	7,391	26.0		
~	~	139	0.5		
~	~	24	0.1		
65	1.7	259	0.9		
14	0.4	171	0.6		
3,770	100	28,388	100		
	CHO / n 2,566 1,120 ~ ~ 65 14	CHO Area 7   n %   2,566 68.1   1,120 29.7   ~ ~   ~ ~   65 1.7   14 0.4	CHO Area 7 Nation   n % n   2,566 68.1 20,404   1,120 29.7 7,391   ~ ~ 139   ~ ~ 24   65 1.7 259   14 0.4 171		

To protect against the indirect identification of individuals, values in cells containing less than 5 cases have been supressed and denoted with the symbol  $\sim$ 

Day services were provided to 3,689 individuals in 2017. The most common day service types were activation centres (1,295, 35.1%), special schools (507 people, 13.7%) and sheltered work centres (261 people, 7.1%). A total of 2,954 (78.4%) people registered in CHO Area 7 availed of multidisciplinary support services such as social work and speech and language therapy.

Figure 2 shows the relationship between level of disability and the median number of respite nights received in 2017. In total 15,220 respite nights were provided to 572 individuals by CHO Area 7 in 2017. As might be expected, people with moderate/severe/ profound levels of intellectual disability received on average more respite nights than those with a mild level of intellectual disability.

Number of people

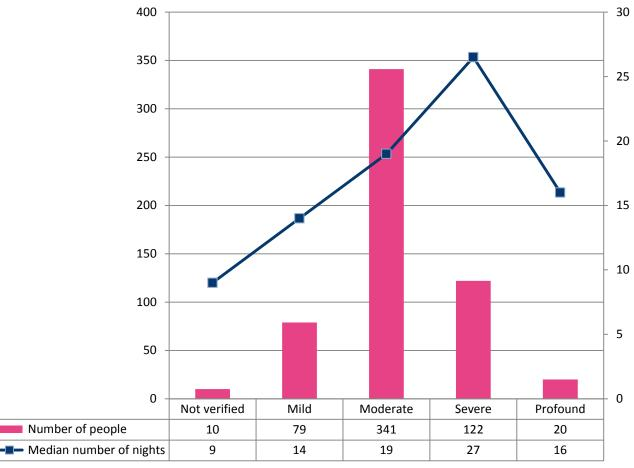


Figure 2 CHO Area 7: Number of people in receipt of respite nights and median number of respite nights provided, by level of intellectual disability, NIDD 2017

#### Service needs 2018-2022

#### Summary of unmet need

The term 'unmet need' refers to a range of situations: people who are not receiving any service; those who are without a major service type such as a full-time residential service or a day service; and those who are without required residential support services. The number of new full-time residential, day, and residential support service places required, within CHO Area 7 and nationally, to meet the needs of those who were without a service in 2017 is shown in Table 2. Almost all of these places are required immediately. It should be noted that the number of new day places required does not include people who require their day place to be changed or enhanced, for example, those who are leaving education and require a training or employment service. This service need is considered separately below.

Table 2   Number of new places required to meet need in CHO Area 7 2018-2022, NIDD 2017					
	CHO Area 7	National	CHO Area 7 as a % of National		
Full-time residential	274	2,179	12.6		
Day	54	185	29.2		
Residential support	267	2,365	11.3		

#### Summary of service change requirements

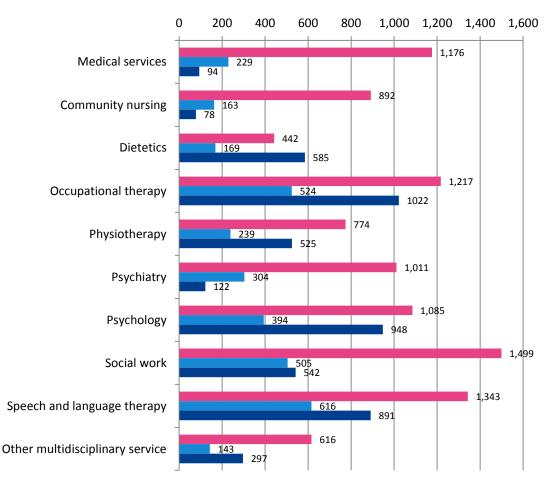
Of the 3,691 people who received services in CHO Area 7 in 2017, 1,676 people have recorded a requirement for a change or enhancement to their existing service in the period 2018-2022. To address this demand, 1,477 day places (of which 1,014 are health-funded places), 498 full-time residential places, and 121 residential support places will need to be changed or enhanced. The number of changes required (2,096) exceeds the number of people (1,676) as some individuals require changes to more than one type of service.

#### Multidisciplinary support services

The multidisciplinary support services for which there is the greatest need in the period 2018 to 2022 are (Figure 3):

- Occupational therapy 1022 people require this service for the first time and 524 people require an enhanced service.
- Psychology 948 people require this service for the first time and 394 require an enhanced service.

# Figure 3 Multidisciplinary support services received in 2017 and required in the period 2018-2022, by people registered in CHO Area 7, NIDD 2017



- Currently receiving this input
- Enhancement of service required 2018-2022 for those currently receiving this input
- New services required 2018-2022 for those not receiving this input

For queries regarding this bulletin or the NIDD contact: e: disability@hrb.ie Health Research Board Grattan House 67-72 Lower Mount Street Dublin 2 www.hrb.ie

