Intellectual Disability Database Bulletin 2017



CHO Area 5: South Tipperary, Carlow/Kilkenny, Waterford, Wexford

Research. Evidence. Action.

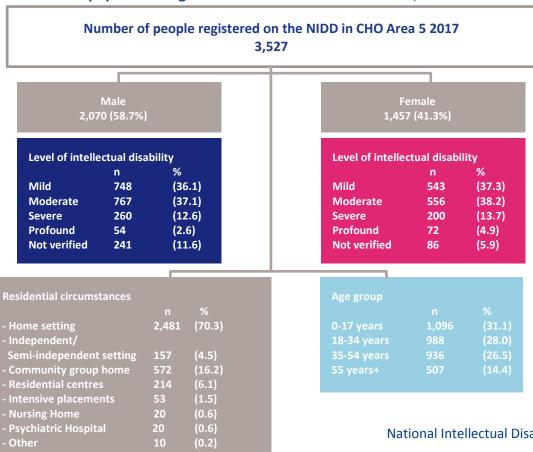
Demographic profile

There were 3,527 people registered on the National Intellectual Disability Database (NIDD) in CHO Area 5 in December 2017. Less than one third (1,096, 31.1%) of the persons in CHO Area 5 were aged less than 18 years, 988 (28.0%) were aged between 18 and 34 years, 936 (26.5%) were aged between 35 and 54 years and 507 (14.4%) were aged 55 years and over (Figure 1). The implications of Ireland's ageing population profile of people with intellectual disabilities are discussed in the annual report of the National Intellectual Disability Database Committee 2017.

The majority of those registered, 1,909 people (54.1%), were in the moderate, severe, or profound range of intellectual disability. A further 1,291 people (36.6%) were classified as having a mild intellectual disability, and 327 people (9.3%) had not had their level of intellectual disability established.

In addition to the 3,527 registrations described above, the NIDD CHO Area 5 also contains records relating to 278 people of average ability and 155 people with a borderline intellectual disability; however these people were not included in this analysis.

Figure 1 Profile of the population registered on the NIDD in CHO Area 5, NIDD 2017



Living arrangements in 2017

- 2,481 people (70.3%) lived at home with parents, relatives or foster parents.
- 572 people (16.2%) lived in community group homes.
- 214 people (6.1%) lived in residential centres.
- 157 people (4.5%) lived independently or semi-independently.
- 53 people (1.5%) lived in intensive placements.
- 20 people (0.6%) lived in psychiatric hospitals.
- 20 people (0.6%) lived in nursing homes.
- 10 people (0.2%) lived in other residential settings.

Service Provision in 2017

Table 1 summarises service provision within CHO Area 5 and displays the equivalent national figures. In 2017 within CHO Area 5 there were:

- 3,495 people with intellectual disability receiving services, which represents 99.1% of the total population registered within CHO Area 5.
- 12 people did not receive a service in 2017 and were on a waiting list.
- 20 people (0.6%) were without services in 2017 and had no identified requirement for services in the period 2018-2022.

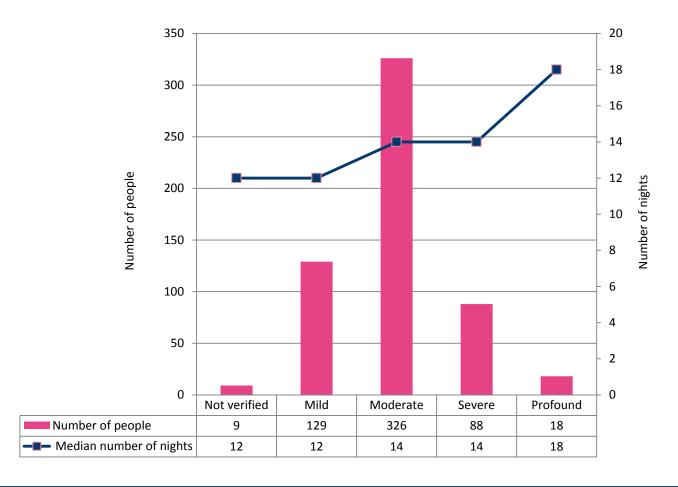
Table 1 Summary of service provision in CHO Area 5, NIDD 2017						
	CHO Area 5		National			
	n	%	n	%		
Attending services on a day basis	2,606	73.9	20,404	71.9		
Receiving 5-or 7-day residential services	868	24.6	7,391	26.0		
Resident in a psychiatric hospital	20	0.6	139	0.5		
Receiving residential support services only	~	~	24	0.1		
Receiving no service-on waiting list	12	0.3	259	0.9		
No identified service requirements	20	0.6	171	0.6		
Total	3,527	100	28,388	100		

To protect against the indirect identification of people, values in cells containing less than 5 cases have been supressed and denoted with the symbol ~

Day services were provided to 3,492 people in 2017. The most common day service types were activation centres (1,011 people, 29.0%), special schools (813 people, 23.3%), and sheltered work centres (491 people, 14.1%). A total of 2,907 (82.4%) people registered in CHO Area 5 availed of multidisciplinary support services such as community nursing and medical services.

Figure 2 shows the relationship between level of disability and the median number of respite nights received in 2017. In total 10,120 respite nights were provided to 570 people by CHO Area 5 in 2017. As might be expected, people with moderate/severe/profound levels of intellectual disability received on average more respite nights than those with a mild level of intellectual disability.

Figure 2 CHO Area 5: Number of people in receipt of respite nights and median number of respite nights provided, by level of intellectual disability, NIDD 2017



Service needs 2018-2022

Summary of unmet need

The term 'unmet need' refers to a range of situations: people who are not receiving any service; those who are without a major service type such as a full-time residential service or a day service; and those who are without required residential support services. The number of new full-time residential, day, and residential support service places required, within

CHO Area 5 and nationally, to meet the needs of those who were without a service in 2017 is shown in Table 2. Almost all of these places are required immediately. It should be noted that the number of new day places required does not include people who require their day place to be changed/enhanced, for example, those who are leaving education and require a training or employment service. This service need is considered separately below.

	CHO Area 5	National	CHO Area 5 as a % of National
Full-time residential	279	2,179	12.8
Day	11	185	5.9
Residential support	259	2,365	11.0

Summary of service change requirements

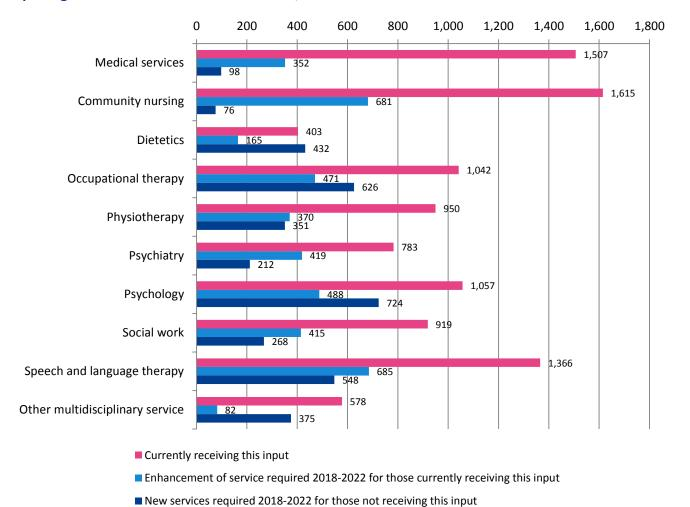
Of the 3,495 people who received services in CHO Area 5 in 2017, 1,195 people have recorded a requirement for a change or enhancement to their existing service in the period 2018-2022. To address this demand, 1024 day places (of which 764 are health-funded places), 262 full-time residential places, and 177 residential support places will need to be changed or enhanced. The number of changes required (1,463) exceeds the number of people (1,195) as some people require changes to more than one type of service.

Multidisciplinary support services

The multidisciplinary support services for which there is the greatest need in the period 2018 to 2022 are (Figure 3):

- Speech and language therapy 548 people require this service for the first time and 685 require an enhanced service.
- Psychology 724 people require this service for the first time and 488 require an enhanced service.
- Occupational therapy 626 people require this service for the first time and 471 people require an enhanced service.

Figure 3 Multidisciplinary support services received in 2017 and required in the period 2018-2022, by people registered on the NIDD in CHO Area 5, NIDD 2017



For queries regarding this bulletin or the NIDD contact:

e: disability@hrb.ie

Health Research Board Grattan House 67-72 Lower Mount Street Dublin 2 www.hrb.ie

